SAREF4EE Documentation

Laura Daniele, TNO

version0.1, 28-12-2015

1. Introduction

SAREF4EE is the extension of SAREF for the EEbus-E@h project. In the ontology documentation available online¹ and in this document we distinguish between SAREF and SAREF4EE using the prefixes saref: and s4ee:, respectively.

In order to demonstrate product interoperability and the capability to fulfill Demand Response scenarios, SAREF4EE represents the information exchanged in various use cases² commonly defined by the Energy@Home and EEbus associations. The information represented in SAREF4EE can be categorized as follows:

 <u>Configuration information</u> exchanged in the use case "Remote Network Management" between devices that want to connect to each other. For example, a new dishwasher that wants to register to a Customer Energy Manager (CEM) in the cloud or on a gateway, as it is shown in Figure 1. The source used for defining the configuration information in SAREF4EE is the *EEBus Technical Report, Protocol Specification- Remote Network Management, version 1.0.0.2, 2015-09-19.*

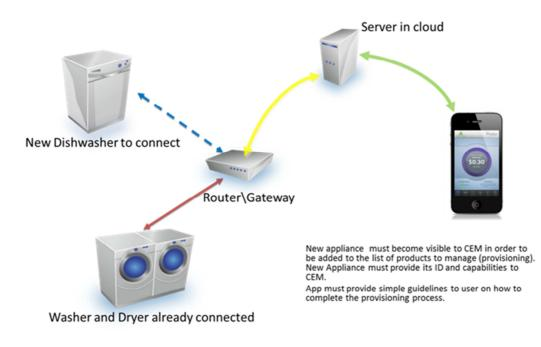


Figure 1- Remote Network Management: new appliance registration

¹ Temporarily available at <u>http://ontology.tno.nl/saref4ee</u>, it may be moved to an Energy@Home or EEbus server later on

² Assumptions for these use cases are that i) Multi-tariffs and Incentives to consume\curtail are available; ii) Information from smart meter is available On Demand; iii) User UI will be on Smart phone\Tablet; iv) CEM can be either in cloud or on a gateway.

2. <u>Schedule information</u> exchanged in the use cases "Appliance scheduling through CEM and remote start" (see Figure 2.a) and "Automatic cycle rescheduling" (see Figure 2.b). The source used for defining the schedule information in SAREF4EE is the *General Message Structures, version 0.1.1, 2015-10-07*.

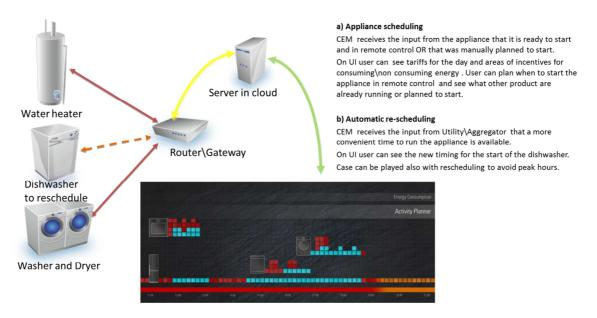


Figure 2- Appliance (re)scheduling

3. <u>Monitoring and control information</u> exchanged in the "Communicate appliance status and information on manually planned cycles" use case shown in Figure 3. The source used for defining the monitoring and control information in SAREF4EE is the *Energy@Home Data Model version 1.0*.

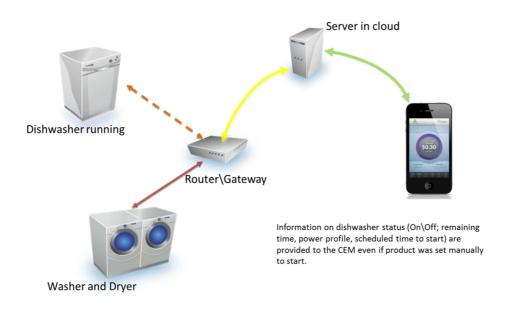
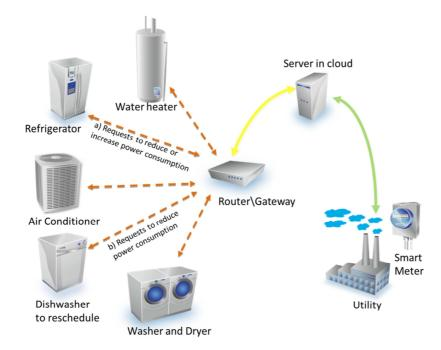


Figure 3- Appliance status and information on manually planned cycles

4. <u>Event-based information</u> exchanged in the use case "Demand Response" to model demand response events such as, for example, the direct load management and power curtailing shown

in Figure 4. The source used for defining the event based information in SAREF4EE is the *General Message Structures, version 0.1.1, 2015-10-07* specification³.



a) CEM receives the input from Utility about incentive to consume more energy or reduce total consumption below a defined level. Some products that are not cycle based (Air Cond., Water Heater, etc.) can modify their settings to fulfill the request. Appliances can increase or reduce power based on their capability and what they are doing. Notification is provided to the user through the UI.

b) CEM receives the input from Utility or smart meter that there is an emergency and that products are requested to reduce consumption for few minutes.

Appliances reduce power based on their capability and what they are doing. Notification is provided to the user through the UI. Appliances that are planned to start a cycle during the critical time will be rescheduled.

Figure 4- Direct load management and power curtailing

The next sections describe the classes and properties of SAREF4EE. For the sake of readability, we structured the presentation according to the different types of information mentioned above, namely configuration information, schedule information, monitor and control information, and event-based information.

2. Configuration Information

This section addresses the use case "Remote Network Management" that describes how devices can exchange configuration information on their mutual functionality in order to connect to each other. The classes of interest are s4ee:Device, s4ee:Address, s4ee:DeviceConnection, s4ee:DeviceConnectionSetup, s4ee:NativeSetup, s4ee:CandidateSetup, s4ee:ScanSetup and s4ee:JoinModeConfiguration, as shown in Figure 5.

A s4ee:Device is a subclass of a saref:Device, i.e., it inherits the properties of the more general saref:Device extending it with additional properties that are specific for SAREF4EE. When connecting to another device, such as the CEM, a s4ee:Device can be associated to zero or more node addresses using the s4ee:hasNodeAddress property. The details of the s4ee:Address class are out of the scope of SAREF4EE since they depend on specific implementations technologies. Figure 5 shows that we indicate two possible types of addresses as examples, i.e., s4ee:IPaddress and s4ee:MACaddress, but any other type of address can be added to accommodate different needs.

³ Note that it is emphasized there that the one described is only a temporary specification: "it is expected a future COSEM specification to replace it, since COSEM has been chosen for everything coming from the Smart Meter side (such as demand response)".

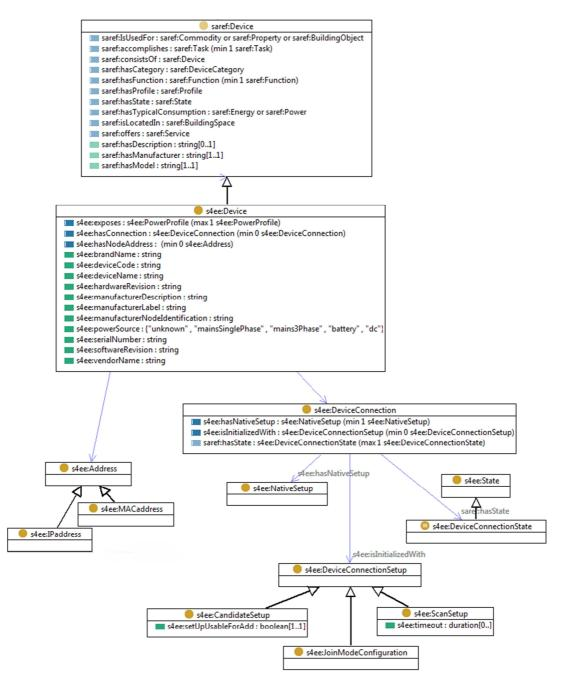


Figure 5 – s4ee:DeviceConnection, s4ee:DeviceConnectionSetup, s4ee:Address classes and their properties

The s4ee:DeviceConnection class models the connection of a device with another device in the network. In particular, a s4ee:Device can have zero or more connections at the same time (s4ee:hasConnection property). Before the connection is established there is an initialization that may consists of zero or more setup phases (s4ee:DeviceConnection

s4ee:isInitializedWith min 0 s4ee:DeviceConnectionSetup). These setup
phases are subclasses of the s4ee:DeviceConnectionSetup class and can be of the following
3 types:

 s4ee:CandidateSetup which represents the information necessary to initially connect to the device;

- s4ee:ScanSetup which represents the information about which other devices are accessible in the network; and
- s4ee:JoinModeConfiguration which represents alternative information to scan setup for configuring the default or "background" behaviour of the native communications technology implementation with regards to the announcement or acceptance of other devices.

Once a device connection is established, it is then characterized by a s4ee:Native Setup, which specifies the information about the connection with a certain device. Finally, the device connection is characterized by a state (optional) specified by the

s4ee:DeviceConnectionState class, which is a subclass of the s4ee:State class and can assume one of the following values: "added", "failed", "modified", "removed" or "succeeded".

3. Schedule information

The classes of interest for the "Appliance scheduling through CEM and remote start" and "Automatic cycle rescheduling" use cases are s4ee:Device, s4ee:PowerProfile,

s4ee:Alternative, s4ee:PowerSequence and s4ee:Slot, which are shown in Figure 6.

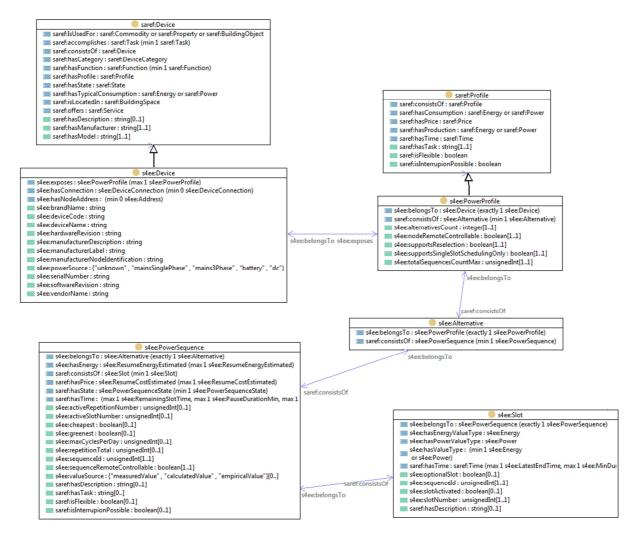


Figure 6 - s4ee:Device, s4ee:PowerProfile, s4ee:Alternative, s4ee:PowerSequence, s4ee:Slot classes and their properties

A s4ee:PowerProfile is a subclass of a saref:Profile, i.e., it inherits the properties of the more general saref:Profile extending it with additional properties that are specific for SAREF4EE. The s4ee:PowerProfile is used by a s4ee:Device to expose the power sequences that are potentially relevant for the CEM. A s4ee:Device can expose at most one s4ee:PowerProfile, which consists of one or more alternative plans (s4ee:Alternative class). A s4ee:Alternative consists of one or more power sequences (s4ee:PowerSequence class), and a s4ee:PowerSequence consists of one or more slots (s4ee:Slot class). Inversely, a s4ee:Slot belongs to only and exactly one s4ee:PowerProfile. A s4ee:PowerProfile. A s4ee:PowerProfile belongs to only and exactly one s4ee:PowerProfile. A s4ee:PowerProfile. Belongs to only and exactly one s4ee:PowerProfile. A s4ee:PowerProfile. A s4ee:PowerProfile. A s4ee:PowerProfile. Belongs to only and exactly one s4ee:PowerProfile. A s4ee:PowerProfile. Belongs to only and exactly one s4ee:PowerProfile. A s4ee:PowerProfile. A s4ee:PowerProfile. Belongs to only and exactly one s4ee:PowerProfile. A s4ee:PowerProfile. Belongs to only and exactly one s4ee:PowerProfile. A s4ee:PowerProfile. Belongs to only and exactly one s4ee:PowerProfile. A s4ee:PowerProfile. Belongs to only and exactly one s4ee:PowerProfile. A s4ee:PowerProfile. Belongs to only and exactly one s4ee:PowerProfile. A s4ee:PowerProfile. Belongs to only and exactly one s4ee:PowerProfile. A s4ee:PowerProfile. Belongs to only and exactly one s4ee:PowerProfile. A s4ee:PowerProfile. Belongs to only and exactly one s4ee:PowerProfile. A s4ee:PowerProfile. Belongs to only and ex

Definition
Number of alternatives provided by a power profile.
Whether the device is configured for remote control by
the CEM. This refers to the selection chosen by the user
on the remote control feature of the device.
Whether the device restricts the number of sequence re-
selections by the CEM. If set to TRUE, there is no
restriction, i.e., within a given alternative the CEM may
first choose one sequence, alter the selection by
configuring another sequence later on, then alter the
selection again, etc. If set to FALSE, the device permits the
CEM to select a sequence of an alternative only one time.
Whether the device permits the modification of more
than one slot per configuration command. If set to TRUE
the device does NOT permit this modification.
Total number of sequences supported by the device, i.e.,
the sum of all power sequences across all alternatives.

Table 1 summarizes the properties that characterize a s4ee: PowerProfile.

Table 1 - Properties of the s4ee:PowerProfile class

Table 2 summarizes the properties that characterize a s4ee: PowerSequence.

Property	Definition
s4ee:sequenceId exactly 1 xsd:unsignedInt	An endpoint-wide unique sequence identifier.
saref:hasDescription max 1 xsd:string	Textual description for the power sequence.
saref:isFlexible max 1 xsd:Boolean (called "isStoppable" in EEbus)	If the power sequence is stoppable by the CEM, this element is TRUE. Otherwise it SHALL be omitted.
saref:isInterrupionPossible max 1 xsd:Boolean (called "isPausable" in EEbus)	If the power sequence is pausable by the CEM, this element is TRUE. Otherwise it SHALL be omitted.
saref:hasTask min 0 xsd:string (called "taskIdentifier" in EEbus)	Used by a device that wants to uniquely identify reoccurring types of power sequences. For example, specific types of washing cycles with specific parameters SHOULD have the same saref:hasTask value every time they are offered using power sequences.
s4ee:activeRepetitionNumber max 1 xsd:unsignedInt	The current repetition of the sequence of slots. SHALL be present if s4ee:repetitionsTotal is present and has a value > 1. Otherwise, it SHALL be absent.
s4ee:activeSlotNumber max 1 xsd:unsignedInt	If s4ee:PowerSequenceState is set to "running" or "paused" this element SHALL contain the currently active slot. Otherwise it SHALL be omitted.
s4ee:cheapest max 1 xsd:boolean	If present and set to TRUE, the CEM shall try to apply a

	configuration that minimizes the user's energy hill for this
	configuration that minimises the user's energy bill for this power sequence. Absence of this element is equal to the
	presence with value FALSE.
clearanact may 1 yed baalaan	If present and set to TRUE, the CEM shall try to optimise
s4ee:greenest max 1 xsd:boolean	
	the configuration towards the maximum availability of
	renewable energy. Absence of this element is equal to the
<u> </u>	presence with value FALSE.
s4ee:maxCyclesPerDay max 1 xsd:unsignedInt	The maximum amount of starts that the device allows per
	day.
s4ee:repetitionTotal max 1 xsd:unsignedInt	If a power sequence repeats its sequence of slots, the
	element MUST be present and contains the total number
	of repetitions. Absence of the element is equal to a
	presence with a value of 0 (zero). SHALL be absent if the
	value is 1.
s4ee:sequenceRemoteControllable exactly 1	Whether the sequence is modifiable (if value is TRUE) or
xsd:boolean	not (if value is FALSE). Modifiability is required to
	configure power sequences and slots. It is also required
	to change a power sequence state.
s4ee:valueSource min 0 {"measuredValue",	The source (origin/foundation) of the measurement
"calculatedValue", "empiricalValue"}	forecasted values for this power sequence. If absent, the
	source is undefined.
s4ee:hasEnergy max 1	The additional energy the device will consume before
s4ee:ResumeEnergyEstimated	resuming its normal operation (after a pause). This is only
	an estimated value which will not be added to the value
	stated in any slot value information.
saref:hasPrice max 1 s4ee:ResumeCostEstimated	The additional costs for the resumption of a device to its
surennusi nee mux 1 s-ree.nesumeeostestimateu	normal operation (after a pause).
saref:hasState min 1 s4ee:PowerSequenceState	The current state of the power sequence. It can assume
	one of the following values:
	'running', 'paused', 'scheduled', 'scheduled paused',
	'pending', 'inactive', 'completed', or 'invalid'.
saref:hasTime max 1 s4ee:ActiveDurationMax	The active maximum duration the power sequence can
	run without interruption.
saref:hasTime max 1 s4ee:ActiveDurationMin	The active minimum duration the power sequence can
	run without interruption.
saref:hasTime max 1 s4ee:ActiveDurationSumMax	The active maximum duration the power sequence can
	run in total (summation of all active times).
saref:hasTime max 1 s4ee:ActiveDurationSumMin	The active minimum duration the power sequence must
	run in total (summation of all active times).
saref:hasTime min 1 s4ee:StartTime	The start time of the power sequence. SHALL be present.
saref:hasTime max 1 s4ee:EarliestStartTime	SHALL state the earliest possible start time for the whole
	power sequence.
saref:hasTime max 1 s4ee:EndTime	The end time of the power sequence. If the value is
Salei.nastime max 1 34ee.Liidtime	available, it SHALL be denoted here. Otherwise the
	element SHALL be omitted.
saref:hasTime max 1 s4ee:LatestEndTime	
Sarei, Has IIII e HIAA I S466, Lales (EHU HIII)	The latest possible end time for the whole power
corofibacTimo may 1 classFlance dClatTime	sequence.
saref:hasTime max 1 s4ee:ElapsedSlotTime	If the power sequence state is set to 'running' or 'paused'
	AND the slot is determined, this element CAN contain the
	time the slot has already been in 'running' state (this also
	means the value remains constant during a 'paused'
	state). Otherwise it SHALL be omitted.
saref:hasTime max 1 s4ee:RemainingSlotTime	If the power sequence state is set to 'running' or 'paused'
	AND the slot is determined, this element SHALL contain
	the time the slot still needs to be in 'running' state (this
	also means the value remains constant during a 'paused'
	state). Otherwise it SHALL be omitted.

saref:hasTime max 1 s4ee:PauseDurationMax	The maximum duration the power sequence can pause after the end of an activity.
saref:hasTime max 1 s4ee:PauseDurationMin	The minimum duration the power sequence can pause after the end of an activity.
Table 2. Descention of	

Table 2 - Properties of the s4ee:PowerSequence class

Table 3 summarizes the properties that characterize a s4ee:Slot.

Property	Definition
s4ee:slotNumber exactly 1	A power sequence Id-wide unique slot identifier.
saref:hasDescription max 1	Textual description for the slot.
s4ee:sequenceId exactly 1	Endpoint-wide unique identifier of the power sequence
	to which the slot belongs to.
s4ee:optionalSlot max 1	It is set to TRUE if the slot can be omitted, otherwise the
	element SHALL be omitted or set to FALSE. Note: this
	element applies to every repetition of the slot number.
s4ee:slotActivated max 1	If the slot is optional, i.e. s4ee:optionalSlot is set to TRUE,
	this element reflects the current status of the slot (TRUE =
	the slot will be executed, FALSE = the slot will not be
	executed). If the slot is not optional, this element SHALL
	be absent.
s4ee:hasValueType min 1 (s4ee:Energy or	The type of energy or power (subclasses of saref:Energy
s4ee:Power)	and saref:Power). The energy can be of type
	s4ee:EnergyMin, s4ee:EnergyMax, s4ee:EnergyExpected,
	s4ee:EnergyStandardDeviation or s4ee:EnergySkewness.
	The power can be of type s4ee:PowerMin,
	s4ee:PowerMax, s4ee:PowerExpected,
	s4ee:PowerStandardDeviation or s4ee: Power Skewness.
saref:hasTime max 1 s4ee:DefaultDuration	The duration of the slot (in case of 'determined slot'). If
	the slot has a configurable length, this element SHALL
	reflect the currently configured length.
saref:hasTime max 1 s4ee:Duration	The duration of the slot (if the slot has a configurable
	length). Otherwise it CAN state the fixed duration of the
	slot.
saref:hasTime max 1 s4ee:MaxDuration	The maximum supported configuration (if the slot has a
	configurable duration). Note: this element applies to the
	first repetition of the slot number only.
saref:hasTime max 1 s4ee:MinDuration	The minimum supported configuration (if the slot has a
	configurable duration). Note: this element applies to the
	first repetition of the slot number only.
saref:hasTime max 1 s4ee:DurationUncertainty	The uncertainty of the duration given in the
	s4ee:Duration class.
saref:hasTime max 1 s4ee:StartTime	The start time of the slot. SHALL be present.
saref:hasTime max 1 s4ee:EarliestStartTime	SHALL state the earliest possible start time for the slot.
saref:hasTime max 1 s4ee:EndTime	The end time of the slot. The following equation SHALL
	apply: EndTime - StartTime = DefaultDuration.
saref:hasTime max 1 s4ee:LatestEndTime	The latest possible end time for the slot.
saref:hasTime max 1 s4ee:RemainingPauseTime	The duration that the current slot permits being paused.
	This element SHALL ONLY be present if the power
	sequence is interruptible (pausable), i.e.,
	saref:isInterrupionPossible has value TRUE.

Table 3 - Properties of the s4ee:Slot class

Figure 7 shows a sample instance of a power profile, called s4ee:PowerProfile_Device1, which belongs to an instance of a device called s4ee:Device_1 and consists of two possible alternatives. In particular, the first alternative, called

s4ee:Alternative1_PowerProfile_Device1, consists of a power sequence called s4ee:PowerSequence_PS123456 that has a sequence ID with value 123456. This power sequence consists of a slot called s4ee:Slot1_PS123456.

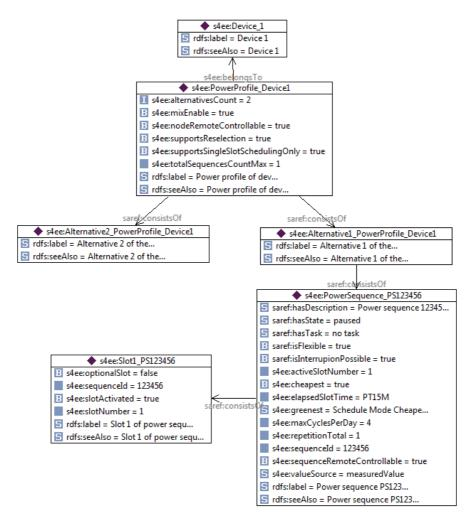


Figure 7 – Instance of a s4ee:PowerProfile

4. Monitoring and Control information

Appliances are connected devices for which it is possible to identify the type of load (e.g., type of appliance, supplier name, firmware version, etc.) and to monitor and control the start and the status of operation, to communicate information to diagnose problems, as well as the transmission of statistical information and the tunneling of manufacturer proprietary information of the appliance. The classes of interest to represent the monitor and control information of SAREF4EE are s4ee:Appliance, s4ee:ApplianceParameter, s4ee:ApplianceParameterTable, s4ee:ParameterTablePoint, s4ee:Value, s4ee:ApplianceParameterState, s4ee:ApplianceWorkingMode, s4ee:ApplianceParameterSet, s4ee:ApplianceParameterSettings, s4ee:Expression, s4ee:ApplianceParameterCompatibilityAction, s4ee:ApplianceControl and s4ee:ApplianceMonitor.

A s4ee:Appliance is as a specialization of a s4ee:Device and therefore also a specialization of a saref:Device, as shown in Figure 8.

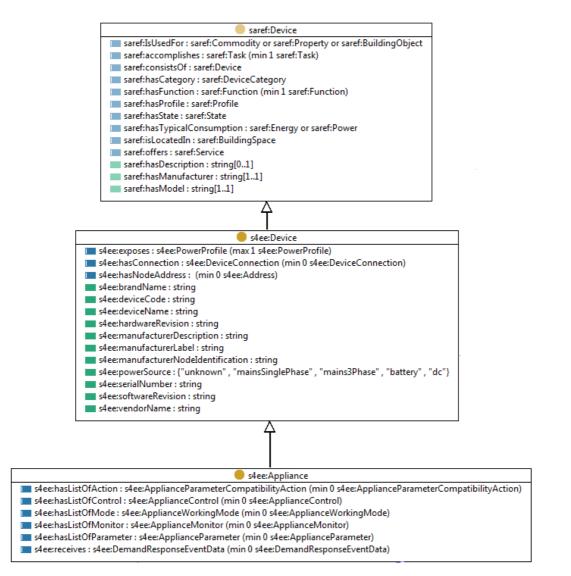


Figure 8 – The s4ee:Appliance class and its properties

A s4ee:Appliance is linked to parameters , available working modes, controls and measurements, as follows:

- it has a list of zero or more parameters (s4ee:ApplianceParameter class in Figure 9),
 each representing a particular function mode such as "Temperature", "Spin", "Prewash"
 or "Iron Min";
 - Each s4ee: ApplianceParameter is described by a s4ee: ParameterTable, which can be of type s4ee: StepParameterTable, s4ee: PointwiseParameterTable, s4ee: BooleanParameterTable or s4ee: DateParameterTable. All these tables define the type of permission for a certain parameter (i.e., "read only", "write only" or "read and write") and its unit of measure (saref: isMeasuredIn property). The s4ee: StepParameterTable is additionally characterized by at least one minimum value, number of set points and steps. The

s4ee:PointwiseParameterTable is characterized by a point with one or more
values (s4ee:hasPoint min 1 property) described by the
s4ee:ParameterTablePoint class.

 Each s4ee:ApplianceParameter is associated to a state (saref:hasState exactly 1 s4ee:ApplianceParameterState) which can be used to represent the actual parameter values by means of the s4ee:ApplianceMonitor class, and to set new values by means of the s4ee:ApplianceControl class.

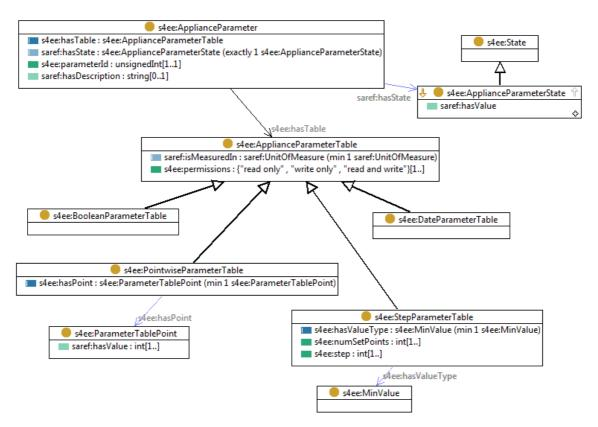


Figure 9 – The s4ee:ApplianceParameter class and its properties

- It has a list of zero or more working modes (s4ee:ApplianceWorkingMode class in Figure 10) each representing a particular working mode such as "Synthetics", "Mix 30" or "Super Cool";
 - A working mode has an ID (s4ee:workingModeId exactly 1 property), a name (saref:hasName exactly 1 property) and a list of zero or more sets (s4ee:ApplianceParameterSet class) representing the sets of enabled parameters for that working mode. A s4ee:ApplianceParameterSet can have zero or more settings (s4ee:ApplianceParameterSettings class) and is selected according to certain conditions defined in the s4ee:Expression class. The set "0" is the default set and is selected when no condition is true.
 - The s4ee:ApplianceParameterSettings class is characterized by the parameter ID (s4ee:parameterId exactly 1 property) and a number of values for that parameter that are subclass of the s4ee:Value class, i.e., s4ee:AvoidedValue (list of not admitted values), s4ee:DefaultValue (default value of the parameter), s4ee:MaxValue (maximum value that the

parameter could be set) and s4ee:MinValue classes (minimum value that the parameter could be set). The s4ee:ApplianceParameterSettings class also has a boolean property to specify whether the settings under consideration are active or not (s4ee:isActive property).

The s4ee:Expression class is characterized by a value (s4ee:hasValueType exactly 1 property), the parameter ID (s4ee:parameterId exactly 1 property) that identifies the parameter whose current set point has to be compared, a math operator (s4ee:mathOperator exactly 1 property) such as "==", "!=", ">", "<" to define set points equal, different, above or below the expression value, and logical connectives (s4ee:logicalConnective min 0 property) such as "AND" and "OR" that could be used to connect different expressions.

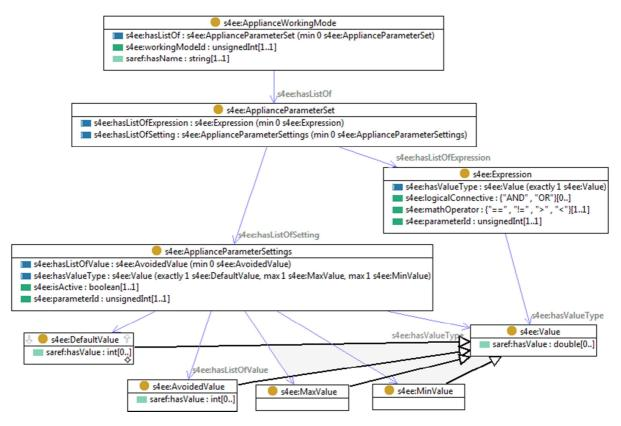


Figure 10 – The s4ee:ApplianceWorkingMode class and its properties

- It has a list of zero or more actions to be executed in case of incompatibility with other parameters (s4ee:ApplianceParameterCompatibilityAction class in Figure 11).
 - The s4ee:ApplianceParameterCompatibilityAction class specifies incompatible parameters (s4ee:hasAffectedParameter min 1 property), and has at least one expression (s4ee:hasExpression min 1 property). If this expression turns TRUE, then one of the following types of actions will be executed:
 - s4ee:action_1_reset_to_OFF_value (it shall be reset)
 - s4ee:action_2_disabled (it shall be disabled)
 - s4ee:action_3_set_to_MaxValue (it shall be set to maximum value)

 s4ee:action_4_set_to_default_value (it shall be set to default value).

The property s4ee:hasValue min 0 s4ee:MaxValue expresses the maximum value to be used in case of s4ee:action_3_set_to_MaxValue.

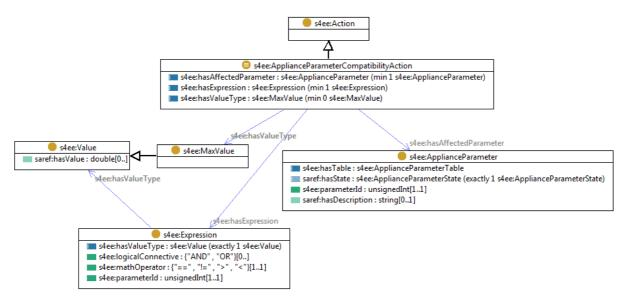


Figure 11 – The s4ee:ApplianceCompatibilityAction class and its properties

- It has a list of zero or more measurements that represent the actual parameter values for the appliance (s4ee:ApplianceMonitor class in Figure 12). These measurements can be sent by the appliance automatically as a status notification, or after a specific request from the CEM. The notification contains the information related to the current state of the appliance, i.e., parameter ID, its current value and, optionally, the maximum and minimum values that the parameter can assume.
- It has a list of zero or more control actions (s4ee:ApplianceControl class in Figure 12), such as command actuation or the setting of working modes and parameters, to control zero or more states of the appliance (s4ee:ApplianceParameterState class). The s4ee:ApplianceControl class also has a boolean property to specify whether the controls under consideration are active or not (s4ee:isActive property).

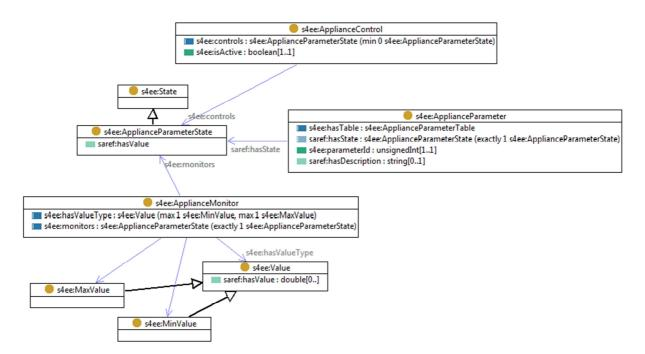


Figure 12 - The s4ee:ApplianceMonitor and s4ee:ApplianceControl classes and their properties

5. Event-based information

The classes of interest to model demand response events are

s4ee:DemandResponseEventData, s4ee:DemandResponseEventAction,

s4ee:DemandResponseStateData and s4ee:DemandResponseState, as shown in Figure 13.

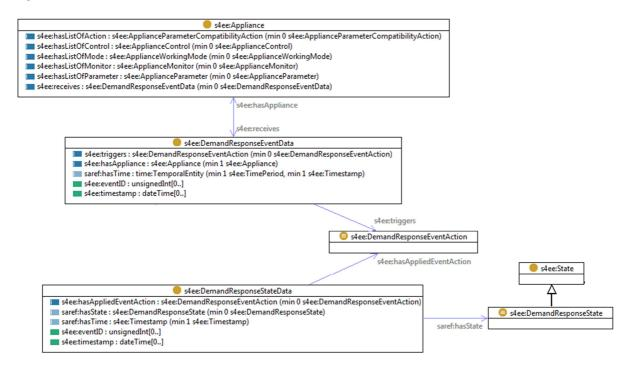


Figure 13 – Demand Response Event classes and properties

The s4ee:DemandResponseEventData class is used to represent overload warning severity level and related load control commands to an appliance. It is characterized by an event ID and a timestamp (which can be expressed either as a s4ee:timestamp datatype property or using the saref:hasTime object property).

The s4ee:DemandResponseEventAction class expresses the type of actions to be performed as a consequence of a demand response event. The type of actions can be s4ee:emergency, s4ee:increase, s4ee:normal, s4ee:pause, s4ee:reduce, s4ee:resume.

The s4ee:DemandResponseStateData class expresses the data about the state of an event and is characterized by the same event ID used in the s4ee:DemandResponseEventData class, as well as a timestamp, and it is associated to the class s4ee:DemandResponseState, which expresses the possible states of a demand response event, i.e., s4ee:eventAccepted, s4ee:eventStarted, s4ee:eventStopped, s4ee:eventRejected, s4ee:eventCancelled, or s4ee:eventError.